



# Bridgelux® OLM<sup>™</sup> Series

Product Data Sheet DS60



OLMB-40X000 50X000 57X000

# OLM Series



# Introduction

Bridgelux OLM<sup>™</sup> Series modules enable a simple and easy way to develop outdoor luminaires. The modules deliver high quality, energy efficient lighting for commercial, industrial, and exterior applications. Designed for rapid product development and integration, OLM modules mechanically attach with four screws. Soldering, glues, and epoxies are removed from the assembly process and replaced with a robust electrical connection. The integration of optics and environmental protection further simplify luminaire design.

OLM modules contain IP66 rated protection and proprietary optics to enable the long life and stable performance required from luminaires used in outdoor lighting. OLM Series modules leverage the seventh generation Vero® Series product family, the latest generation of Bridgelux LED arrays, to deliver lumen output levels to replace high pressure sodium (HPS) and metal halide technologies used in outdoor luminaires.

### Features

- + Typical efficacy of up to 156 lm/W at 70° C
- Typical lumen output ranges from 1600 to 4600 lumens
- Broad range of CCT options from 4000K to 5700K
- Minimum 70, 80 CRI options available
- Asymmetric and symmetric lighting patterns
- IP66 rated for reliable outdoor use
- High level of component integration

### Benefits

- Designed to replace HPS bulbs in outdoor luminaires
- Optimized for color and efficacy
- Long lifetime with a strong return on investment
- Uniform lighting patterns designed for targeted applications
- Improved thermal management
- Simplified robust luminaire design and assembly
- Improved inventory management and quality control



# Contents

Product Feature Map	4
Product Nomenclature	4
Product Selection Guide	5
Electrical Characteristics	6
Absolute Maximum Ratings	7
Performance Curves	8
Optical Characteristics	9
Mechanical Dimensions	10
Design Resources	11
Precautions	11
Disclaimers	11
About Bridgelux	12

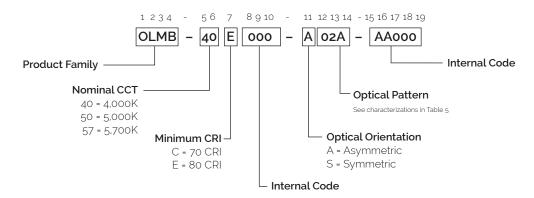
# **Product Feature Map**

OLM incorporates several features to simplify the design integration and manufacturing process, accelerate time to market and reduce system costs. Please consult the Bridgelux OLM Series webpage at www.bridgelux.com for more information.



### **Product Nomenclature**

The part number designation for Bridgelux OLM Series is explained as follows:



The following product configurations are available:

### Table 1: Selection Guide

Part Number	Nominal CCT (K)	CRI	Drive Current (mA)	Typical V <sub>f</sub> T <sub>c</sub> = 25°C (V)	Typical Power T <sub>c</sub> = 25°C (W)	Typical Pulsed Flux <sup>2,3</sup> T <sub>c</sub> = 25°C (lm)	Typical Efficacy T <sub>c</sub> = 25°C (lm/W)	Typical DC Flux <sup>4.5</sup> T <sub>c</sub> = 70°C (lm)	Typical Efficacy T <sub>c</sub> = 70°C (lm/W)
OLMB-40C000-xxxx-xx000	4000	70	500	21.9	11.0	1802	164	1676	154
			750	22.7	17.0	2649	156	2463	146
			900	23.1	20.8	3139	151	2918	142
			1500	24.4	36.6	4968	136	4619	127
			1800	24.8	44.7	5803	130	5395	122
		80	500	21.9	11.0	1659	151	1542	142
			750	22.7	17.0	2438	143	2266	135
OLMB-40E000-xxxx-xx000	4000		900	23.1	20.8	2889	139	2686	131
			1500	24.4	36.6	4572	125	4251	117
			1800	24.8	44.7	5341	119	4966	112
			500	21.9	11.0	1818	166	1691	156
			750	22.7	17.0	2672	157	2484	148
OLMB-50C000-xxxx-xx000	5000	70	900	23.1	20.8	3167	152	2944	143
			1500	24.4	36.6	5012	137	4660	129
			1800	24.8	44.7	5855	131	5443	123
	5700	70	500	21.9	11.0	1755	160	1631	150
OLMB-57C000-xxxx-xx000			750	22.7	17.0	2578	152	2397	142
			900	23.1	20.8	3056	147	2841	138
			1500	24.4	36.6	4836	132	4496	124
			1800	24.8	44.7	5649	126	5252	119

Notes for Table 1:

- 1. Bridgelux maintains a tolerance of ±0.20 V on forward voltage for OLM modules.
- 2. Tested in pulsed conditions at  $T_c = 25^{\circ}$ C. Pulse width is 10 ms.
- 3. Bridgelux maintains a  $\pm 10\%$  tolerance on flux values for OLM modules.

4. Typical performance when driven under DC (direct current) with OLM module case temperature (T\_) maintained at 70°C. OLM module is mounted to a heat sink with thermal interface material. Values may vary depending on the thermal design of the luminaire and/or the exposed environment to which the product is subjected.

5. Typical stabilized DC performance values are provided as reference only and are not a guarantee of performance.

### Table 2: Electrical Characteristics and Driver Selection Voltages

	Drive Comment		Forward Voltage ed, T <sub>c</sub> = 25° C (V		cient of Forward R Voltage⁴ Ar ∆Vr∕∆T M	Typical Thermal Resistance	Driver Selection Voltages⁵ (V)	
Part Number	Drive Current (mA)	Minimum	Typical	Maximum		Array case to Module case (° C/W)	V <sub>r</sub> Min. Hot T <sub>c</sub> = 105° C (V)	V, Max. Cold T <sub>c</sub> = -40° C (V)
OLMB-xxx000-	900	21.4	23.1	24.9	-5.4	0.42	21.0	25.2
xxxx-xx000	1800	23.0	24.9	26.7	-5.4	0.48	22.6	27.1

Notes for Table 2:

1. Parts are tested in pulsed conditions,  $T_c = 25^{\circ}$ C. Pulse width is 10 ms.

2. Voltage minimum and maximum are provided for reference only and are not a guarantee of performance.

3. Bridgelux maintains a tolerance of ±0.20 V on forward voltage for OLM modules.

4. Typical coefficient of forward voltage tolerance is ± 0.1 mV.

5. V<sub>r</sub> min hot and max cold values are provided as reference only and are not guaranteed. These values are provided to aid in driver design and selection over the operating range of the product.

### Table 3: Maximum Drive Current and Reverse Voltage Ratings

Parameter	Maximum Rating
Storage Temperature	-40°C to +55°C
Ambient Temperature (T <sub>a</sub> )	55°C
Operating Module Case Temperature (T <sub>c</sub> )	70°C
Maximum Drive Current <sup>1,2</sup>	1800 mA
Maximum Peak Pulsed Drive Current <sup>3</sup>	2580 mA
Maximum Reverse Voltage⁴	-20 V

Notes for Table 3:

 Lumen maintenance (L70) and lifetime predictions are valid for drive current and case temperature conditions used for LM-80 testing as included in the applicable LM-80 test report for these arrays. Contact your Bridgelux sales representatives for LM-80 report.

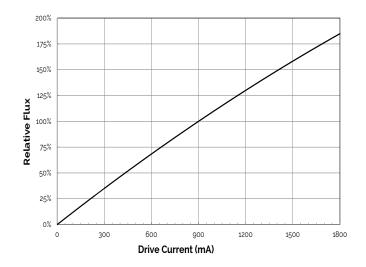
2. OLM modules may be driven at higher currents. However, lumen maintenance may be reduced.

3. Bridgelux recommends a maximum duty cycle of 10% and pulse width of 20 ms when operating OLM modules at maximum peak pulsed current specified. Maximum peak pulsed currents indicate values where LED Arrays can be driven without catastrophic failures.

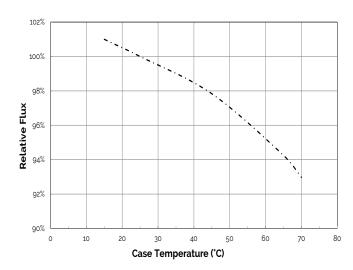
4. OLM modules are not designed to be driven in reverse voltage and will not produce light under this condition. Maximum rating provided for reference only.

# Performance Curves

# Figure 1: Typical Relative Luminous Flux vs. Drive Current $(T_c = 25^{\circ}C)$



### Figure 2: Typical DC Flux vs. Case Temperature



Notes for Figure 1.

1. Tested in pulsed conditions at T  $_{\rm c}$  = 25 °C. Pulse width is 10 ms.

### Figure 3: Typical DC ccy Shift vs. Case Temperature

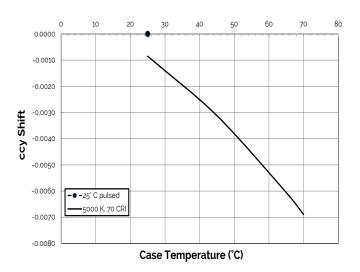
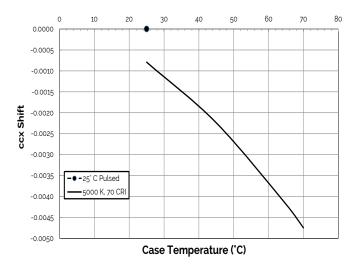


Figure 4: Typical DC ccx Shift vs. Case Temperature

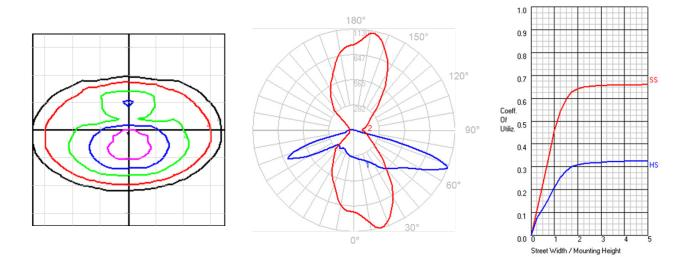


# **Optical Characteristics**

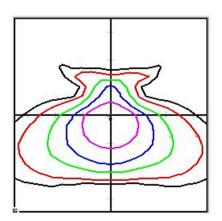
### Table 4: Optical Pattern Descriptions

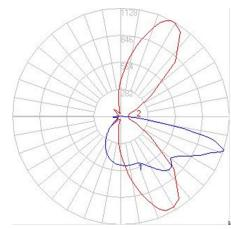
Optical Code	de Description IES Classification		NEMA Classification	EN 13-201 Guidance	
A01A	Asymmetric; Narrow, Short Width	Type II, Med	7H × 7V	ME2 - ME4	
A06A	Asymmetric; Medium, Short Width	Type III, Short	7H x 7V	ME2 - ME4	

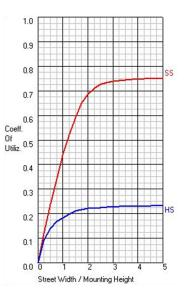
### Figure 5: Photometric Performance (Optical Code: A01A)



### Figure 6: Photometric Performance (Optical Code: A06A)

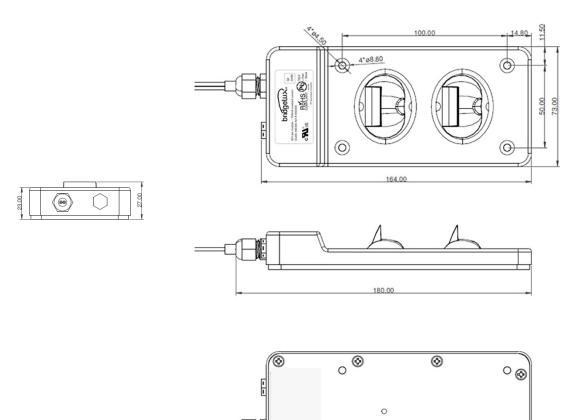






# Mechanical Dimensions

### Figure 7: Mechanical Dimensions



 $\odot$ 

°⊗

Notes for Figure 7:

- 1. Mounting holes (4x) accommodate M4 or #8 screws.
- 2. Screws with flat shoulders (pan, dome, button, round, truss, mushroom) provide optimal torque control. Do NOT use flat, countersink, or raised head screws.
- 3. Drawing dimensions are in millimeters.
- 4. Unless otherwise specified, tolerances are ±1.00mm.
- 5. Refer to Application Note AN61 for product handling, mounting and heat sink recommendations.

0 🕲

 $\odot$ 

# Design Resources

### **Application Notes**

Bridgelux has developed a comprehensive set of application notes and design resources to assist customers in successfully designing with the OLM modules. For a list of resources under development, visit www.bridgelux. com.

### **Optical Files**

Far field optical files are available in .IES and .LDT format. Contact your Bridgelux sales representative for details. Please use appropriate precautions. It is important that users working with LEDs are trained to use them safely.

# Precautions

### CAUTION: CHEMICAL EXPOSURE HAZARD

Exposure to some chemicals commonly used in luminaire manufacturing and assembly can cause damage to the LED array. Please consult Bridgelux Application Note AN61 for additional information.

### CAUTION: EYE SAFETY

Please contact your Bridgelux sales representative for Eye safety classification and IEC specifications.

### 3D CAD Models

Three dimensional CAD models depicting the product outline are available in both IGS and STP formats. Please contact your Bridgelux sales representative for assistance.

### CAUTION: RISK OF BURN

Do not touch the module lens during operation. Allow the module to cool for a sufficient period of time before handling.

## CAUTION

### CONTACT WITH OPTICAL AREA

The OLM is manufactured with molded polycarbonate lenses. The lens is extremely durable, but not indestructible. Excessive force on the lens may cause damage to the module.

# **Disclaimers**

### MINOR PRODUCT CHANGE POLICY

The rigorous qualification testing on products offered by Bridgelux provides performance assurance. Slight cosmetic changes that do not affect form, fit, or function may occur as Bridgelux continues product optimization.

# About Bridgelux: We Build Light That Transforms

At Bridgelux, we help companies, industries and people experience the power and possibility of light. Since 2002, we've designed LED solutions that are high performing, energy efficient, cost effective and easy to integrate. Our focus is on light's impact on human behavior, delivering products that create better environments, experiences and returns—both experiential and financial. And our patented technology drives new platforms for commercial and industrial luminaires.

For more information about the company, please visit bridgelux.com twitter.com/Bridgelux facebook.com/Bridgelux https://www.linkedin.com/company/bridgelux-inc-\_2 WeChat ID: BridgeluxInChina



101 Portola Avenue Livermore, CA 94551 Tel (925) 583-8400 www.bridgelux.com

© 2016 Bridgelux, Inc. All rights reserved. Product specifications are subject to change without notice. Bridgelux and the Bridgelux stylized logo design are registered trademarks, OLM Series is a trademark of Bridgelux, Inc. All other trademarks are the property of their respective owners.